MMG FIXED INCOME FUND



July 31, 2019 www.mmgbank.com

Objective and Strategy

Obtain a net return superior to traditional short-term banking products and pay monthly dividends, by investing in a diversified portfolio comprised of fixed income financial instruments and hybrid capital securities that generate cash flows, denominated in US dollars and issued by public or private enterprises domiciled in Panama and other Latin-American countries.

FUND INFORMATION

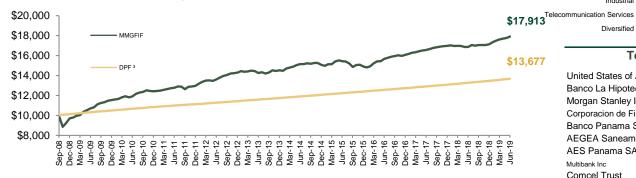
General Statistics Risk Information Credit Rating Allocation NAV. \$10.1184 **Duration to Maturity:** 3.28% Net Assets: \$153,292,129 Duration to Worst: 2.75% 5.03 years Republic of Panama Domicile: Average Life: Type of Fund: Closed end Issuers: 84 Inception Date: September 5, 2008 Positions: 115 USD Average Rating: ВВ Currency: Minimum Subscription: \$10,000.00 Additional Information Monthly Dividend Frequency: Fund Manager: MMG Asset Management 1 Monthly Subscriptions: Brokerage: MMG Bank Corporation ² AAA, AA, A Redemptions: Quaterly* 0% MMG Bank Corporation ² Registry Payment: BBB's 12% Management fee: 1.00% Listing: Panama Stock Exchange BB's 31% ISIN: PAL3261791B3 Custodian: Latinclear B and Below 4% Redemptios are at the issuer's discretion. (*) Redemptios are at the issuer's discretion. (1) Regulated by the Securities Market Superintendency of Panama. Licensed to act as Investment Manager. (2) Regulated and supervised by the Superintendency of Banks of Panama and the Securities and Exchange Commission of Panama. Licensed to act as With Local Rating 35% Not Rated 18%

Historical Performance

	2014	2015	2016	2017	2018	Since Inception Annualized	Year to Date*	Last Month*
Dividend Yield	5.16%	5.36%	5.54%	5.48%	5.63%	5.32%	2.81%	0.46%
Total Return	3.72%	-1.01%	7.86%	5.56%	0.92%	5.53%	4.56%	0.84%

Past performance is no guarantee of future results. The risks inherent in investing in the fund are detailed in the offering memorandum and prospectus. Annual returns are shown in USD net of fees, and for periods ending December 31. *Not Annualized

Growth of \$10,000 Reinvesting Dividends



(3) Calculated using average rate published by the Panamanian Banking Superintendency for the given period

Top Issuers

Industry Allocation

6%

6%

37%

Financials


Sovereign Energy

Materials

Consumer Staples

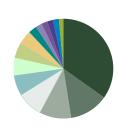
United States of America	10.19%
Banco La Hipotecaria SA	3.64%
Morgan Stanley Inv Managen	nent 3.41%
Corporacion de Finanzas del Pa	ais 3.24%
Banco Panama SA	3.15%
AEGEA Saneamento e Partic	cipac 2.03%
AES Panama SA	2.02%
Multibank Inc	1.95%
Comcel Trust	1.85%
Grupo Cementos de Chihuah	nua { 1.83%

Asset Type Allocation



Country Allocation





MMG Asset Management Corp MMG Tower

Ave Paseo del Mar, Costa del Este, República de Panamá

WORLD Teléfono: (507) 265-7600 Fax: (507) 265-7601 e- mail: assetmanagement@mmgbank.com

